# 미국교과서 MERICAN **KTBOOK**

PreK + K 체험북



MP3 무료 다운로드 www.englishbus.kr





# The Best Preparation for Building Academic Reading Skills and Vocabulary

영어 독해 지문이 갈수록 다양해지고 길어지고 있습니다. 이제 영어만 잘한다고 영어 시험에서 100점 맞는 시대는 갔습니다. 표현은 영어로 되어 있지만 사실상 배경지식을 알아야 풀 수 있는 문제들이 대부분이기 때문입니다. 그렇다면, 어떻게 최신 영어 시험 경향에 대응할 수 있을까요?

바로 '미국교과서 읽는 리딩'이 그 방법이 될 수 있습니다. 지금도 시간에 쫓기는 학생들이 별도로 시간을 할애해 영어 독서를 하기란 쉽지 않습니다. 하지만 다양한 주제와 배경지식을 모이놓은 '미국교과서 읽는 리딩'이라면 가능합니다. 미국 교과서에서 꼭 필요한 배경지식들만 모아 놓았기 때문에, 단기간에 다양하고도 체계적인 영어 독서가 가능한 것 입니다. 모국어를 영어로 하는 나라의 교과서, 어색한 표현이 없습니다. 또, 영어를 공부하면서 자연스럽게 원어민의 문화. 예술, 역사까지도 익힐 수 있습니다.

이제 영어 공부 방식도 바뀌어야 합니다. 원어민과 같은 방식으로 생각하고 익혀야 영어에서 성공할 수 있습니다. '미국교과서 읽는 리딩'은 미국 교과과정의 전 과목 에센스가 체계적으로 정리되어 있어 미국 교과 과정을 효과적으로 공부할 수 있습니다.

'미국교과서 읽는 리딩'은 확정된 사고력을 키워주어 결코 실패할 수 없는 영어로 이끌어 줍니다. '미국교과서 읽는 리딩'은 영어체질 습득과정 ▶ 영어체질 강화과정 ▶ 영어체질 확장과정으로 구성되어 있어 한 단계씩 차근차근, 학습자가 흥미를 잃지 않고 끝까지 성공하는 영어로 이끌어 줍니다. 아이도, 엄마도, 선생님도 성공하는 '미국교과서 읽는 리딩'. 시작이 다르면 끝도 달라집니다.

키출판사에서는 이를 유기적으로 학습할 수 있도록 원어민 강의(www.englishbus.kr)와 화상영어(www.readtalk.co.kr)도 함께 서비스하고 있습니다. TEE(Teaching English in English) 추세에 맞춰, 영어로 사회, 과학, 수학 등을 가르치는 원어민 강의를 통해 국내에서도 해외에서 유학하는 효과를 볼 수 있습니다. 또, '미국교과서 읽는 리딩'으로 speaking과 writing까지 훈련할 수 있는 1:1 원어민 화상영어로 인풋(input)한 것을 확실하게 아웃풋(output)으로 연결시킬 수 있습니다.


'미국교과서 읽는 리딩'은 본래 Easy, Basic, Core 단계로 초등 고학년에서 중고등학생까지가 개발되었으나, 학습자의 요청에 의해 최근 3년간 Preschool, PreK, K의 입문기 리딩 단계가 추가 개발됨에 따라 유치원생부터 초등 저학년, 고학년, 중고등학생 등까지 아주 단계적으로 학습이 가능하게 되었습니다.

근원적으로 영어 실력도 향상시키고 다양한 배경지식도 쉽고 빠르게 익힐 수 있는 '미국교과서 읽는 리딩', 장안의 화제 영어 학습서를 지금 바로 시작하세요!



Subject	Topic & Area	Title
Social Studies	Geography	Seasons and Weather
* History and	Geography	Our Land and Water
History and Geography	Social Studies	Many Jobs
555 <b>5</b> .2p,	Social Studies	Transportation
Science	A World of Plants	A World of Plants
Science	A World of Animals	A World of Animals
	A World of Animals	A World of Insects
	The Human Body	What Are the Five Senses?
Language *	Reading Stories	The Rabbit and the Turtle
Mathematics *	Numbers and Counting	Numbers from 1 to 10
Visual Arts ★	Visual Arts	Lines and Shapes
Music	A World of Music	Let's Beat the Drum

미국교과서 읽는 리딩 PreK와 K단계는 동일한 Syllabus로 구성되어 있습니다. 동일한 주제에 대해 PreK는 보다 쉬운 어휘, 짧은 리딩 지문으로 학습하고, K는 PreK의 어휘와 리딩을 포함하면서 더 포괄적인 것을 배우게 됩니다. 따라서 PreK를 먼저 배우고 K를 공부하면 더 쉽게 공부할 수 있습니다.







# Social Studies \* History and Geography



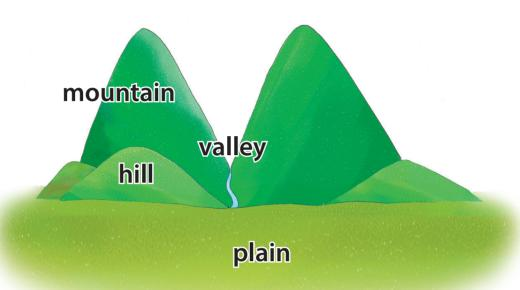




# (A) Land

Let's Learn

Read the words aloud.



# There are different kinds of land.



A mountain is land.

A hill is land.

A valley is land.

A plain is land, too.



Match each word with the right picture.

# high mountain

low hill

narrow valley

flat plain









# Is it high or low?

A mountain is very high land.

A hill is lower than a mountain.

A valley is narrow land.

It is between mountains.

A plain is flat land.

Plains are good for farming.



# **B** Water



lake river ocean

# There are different kinds of water.



An ocean is water.

Ocean water is very salty.

A river is water.

A lake is water, too.



### Match each word with the right picture.

large ocean

long river



flow



surround



# Is it large or long?



An ocean is a very large body of water.

A river is a long body of water.

A river flows into an ocean.

A lake has land all around it.

A lake is surrounded by land.



### **Our Land and Water**

There are different kinds of land.

Some land is high.

Some land is low.

Some land is flat.

There are different kinds of water.

Some water is salty.

Some water flows into an ocean.

Some water is surrounded by land.





### What does each picture show?



This is



This is



A \_\_\_\_\_ is between mountains.



A is flat land.

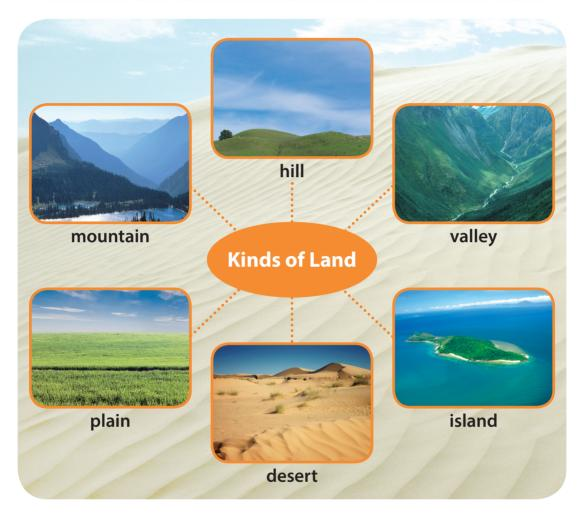
water land plain valley

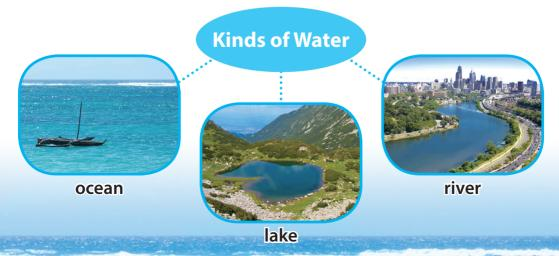
- **B** Circle the correct words.
  - 1 A hill is [ lower / higher ] than a mountain.
  - 2 Ocean water is [ salty / salt ].
  - **3** A river [ **flows** / **surrounded** ] into an ocean.
  - 4 A lake is [ surrounded / flow ] by land.



# Before You Read













**be made up of**Earth is made up of land and water.



**be surrounded by**An island **is surrounded by** water.



**COVER**Oceans **cover** much of our Earth.



**flow into**Rivers **flow into** oceans.

# **Word Families**



high < higher



low < lower



flat



narrow



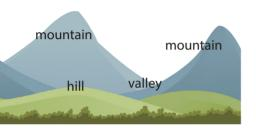
dry

# **Our Land and Water**

Earth is made up of land and water. This is a picture of Earth. Can you tell which part is land? Which part is water?



Earth has different kinds of land.



A mountain is the highest form of land. A hill is lower than a mountain. A valley is the low land between mountains. A valley is usually narrow.

Some land is flat. Flat land is called a plain. A plain is good for farming.

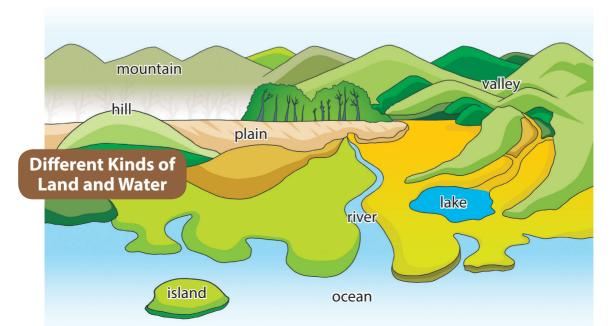
A desert is a dry land.

A desert has very little rain.

An island is surrounded by water.



▲ A plain is good for farming.



Earth has different kinds of water.

An ocean is the largest body of water. Oceans cover much of our Earth.

A lake is a large body of water. It is surrounded by land.

A river is a long body of water. It flows into an ocean.



▲ A lake is surrounded by land.



A river flows into an ocean.

## **Check** Understanding

Which land does each picture show?



b.



2 What is the highest form of land?

a. a hill

b. a valley

c. a mountain

3 What is flat land called?

a. a valley b. a plain

c. a hill

4 A flows into an ocean.

a. lake

b. river

c. island

• Answer the questions below.

1 What are some different kinds of land?

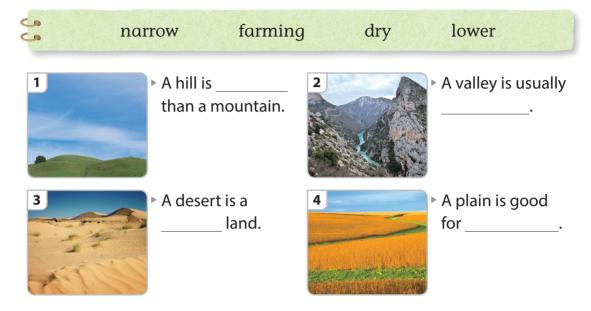
⇒ \_\_\_\_\_, hills, \_\_\_\_\_, \_\_\_, deserts, and \_\_\_\_\_ are kinds of land.

2 What are some different kinds of water?

⇒\_\_\_\_\_, \_\_\_\_, and \_\_\_\_\_ are kinds of water.

# **Vocabulary** and **Grammar** Builder

Look, Read, and Write.
Look at the pictures. Write the correct words.



**Of or On?**Draw a circle around the right words and then write the words.



- 1 Earth is made up \_\_\_\_\_ land and water. of on
- 2 A valley is \_\_\_\_\_ two mountains. under between
- An island is surrounded \_\_\_\_\_ water.
- **4** A river flows \_\_\_\_\_ an ocean. into onto



잉글리시버스는 도서, 이러닝 강의, 화상영어 등 종합 교육 서비스를 지향하는 키출판사의 영어 전문몰입니다. 잉글리시버스는 학습자 여러분을 합리적인 비용으로 영어 정복의 목적지까지 확실하게 모셔다 드립니다.





# (A) Cars and Trains



Match each word with the right picture.



car •







train

subway



# Where are they?



She is on a bus.



They are on a train.

They are on a subway.

Match each word with the right picture.

ride a bicycle

take a bus



take a taxi



walk



# How do they go to school?



Tom usually rides his bicycle to school.





Jane usually takes the bus to school.

Anna always walks to school.

She never takes the bus to school.



# Airplanes and Ships



Match each word with the right picture.



airplane







- ship •
- ferry



# How do they move?



Airplanes move in the air.

Helicopters move in the air.



Ships move on the water.

Ferries move on the water.



Match each word with the right picture.

drive a car

fly an airplane

fly a helicopter •

take a ferry





# How do they go to work?



Some people take a bus to work.

Some people drive a car to work.

Some people fly a helicopter to work.

Some people take a ferry to work.



# How Do They Go to Work?

My father usually takes the subway to work.

He sometimes drives his car.

But he never rides his bicycle to work.

My mother usually rides her bicycle to work.

She sometimes takes the bus.

But she never takes a taxi.



### What does each picture show?



This is a



This is an

3



This is a



This is a

ferry

subway

bicycle airplane

- Circle the correct words.
  - She [ take / takes ] the subway to school. 1
  - He [ drive / drives ] his car to work. 2
  - A [ ship / airplane ] moves on the water. 3
  - A [ ferry / helicopter ] moves in the air. 4



# Before You Read



# **Key Words**











### **Power Verbs**



ride She **rides** her bike.



carry Trains carry many things at one time.



take They take the school bus.



transport Ferries transport people.



### **Word Families**



a bus driver





a delivery truck → delivers things



an airplane

flies in the air



a ship

moves on the water



# Transportation

Jenny is a student.

She rides her bike to school.

Sometimes she takes the school bus, too.



▲ Jenny rides her bike to school.

The bike and the school bus are her transportation.

Transportation moves people or things from one place to another.

What kinds of transportation do you use?

Some people drive their cars to work. Some people take the subway to work. Some people take buses to work.



Some people take the subway to work.

Some kinds of transportation move a lot of things at one time.

A delivery truck delivers things to people.

A tanker truck carries oil and gas.

A train can also carry a lot of things at one time.



▲ tanker truck

Different Kinds of Transportation




Airplanes and helicopters move in the air. Airplanes can fly around the world to transport people and goods.

People also travel on the water. Many ships and ferries transport people and goods.



▲ Airplanes move in the air.



▲ Ships move on the water.

### **Oneck** Understanding

1 Which type of transportation does each picture show?

a.



b.



2 How does Jenny go to school?

- a. by subway
- b. by car

c. by bike or school bus

3 What do tanker trucks carry?

- a. oil and gas
- b. people

c. the mail

4 A moves on the water.

- a. ferry
- b. helicopter
- c. delivery truck

• Answer the questions below.

- 1 Why do people use transportation?
  - ⇒ People use transportation to \_\_\_\_\_\_ from one place to \_\_\_\_
- 2 What kinds of transportation move in the air?

⇒ \_\_\_\_\_ and \_\_\_\_ move in the air.

## **Vocabulary** and **Grammar** Builder

Look, Read, and Write. Look at the pictures. Write the correct words.



one type of





carry transportation drive transport

▶ Trains many things at one time.



Ferries

people.

## **Take or Takes?**

Draw a circle around the right words and then write the words.










1	Jenny	the school bus to schoo	)
	take	takes	

A bus driver \_\_\_\_\_ a bus. drive drives

3 A delivery truck things to people. deliver delivers

An airplane \_\_\_\_\_ high in the sky. fly flies



2

# Science







# Rinds of Plants



Match each word with the right picture.



grass •







flowers

vegetables •





### What are some kinds of plants?

There are many kinds of plants.

Grass, trees, flowers, and vegetables

are all plants.

Some plants are big.

Some plants are small.



forest

jungle

desert

ocean













# Where do plants live?

Plants live in many places.

Some live in the forest.

Others live in the jungle or desert.

Some plants even live in the ocean.





# **B** The Parts of a Plant



Match each word with the right picture.





# Plants have different parts.

What are their names?

Plants have roots, stems, and leaves.

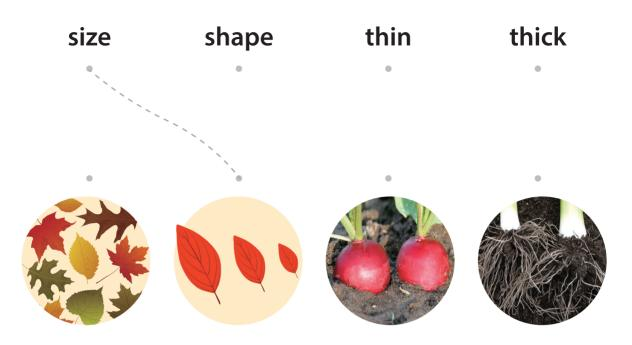


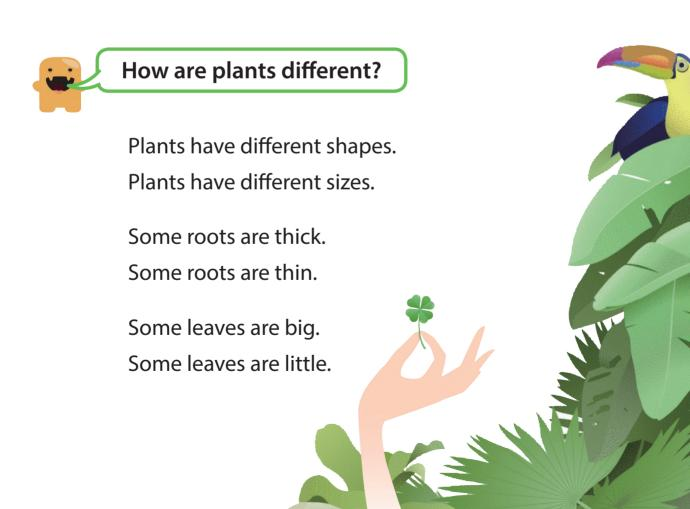


Many plants have flowers and seeds, too. Seeds can grow into new plants.









Plants have different shapes and sizes.

Some plants are tall.

Other plants are small.

Some plants have flowers.
Other plants are only green.

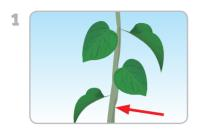


Plants live in different places.

They can live in the forest, jungle, desert, and ocean.



### What does each picture show?



This is a



This is a



These are both \_\_\_\_\_



These are both .

leaves

roots

stem

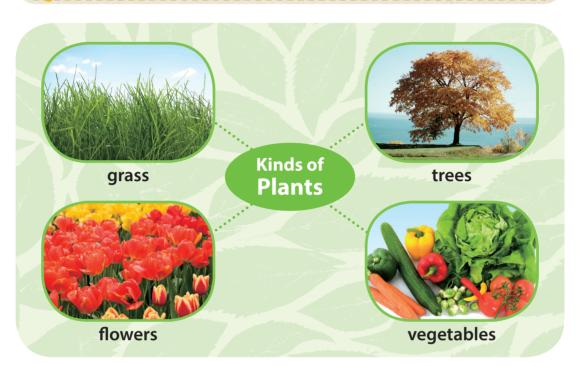
seed

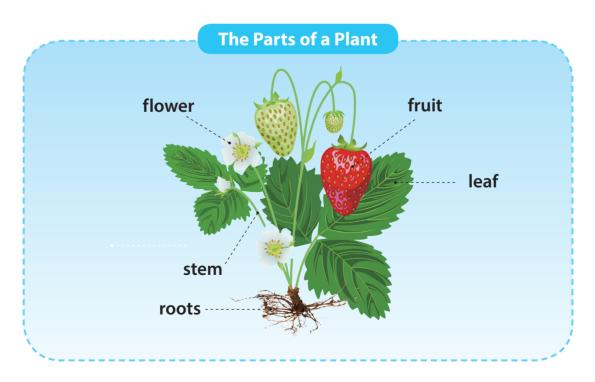
- **B** Circle the correct words.
  - 1 Grass, trees, flowers, and vegetables are all [ plants / parts ].
  - 2 Plants have roots, stems, and [ places / leaves ].
  - **3** Plants have different shapes and [ sizes / flowers ].
  - 4 Plants live in many [ places / oceans ].





### **Key Words**









#### **Power Verbs**



**grow** plants.



**live**Plants **live** in many places.



**hold**The fruits **hold** seeds.

### **Word Families**



Some **roots** are **thick**. Some **roots** are **thin**.



Some **stems** are **thick**. Some **stems** are **thin**.



Some leaves are big. Some leaves are little.

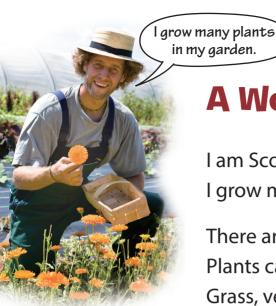


Some plants **have fruits**.
Some plants **do not have fruits**.



Some **seeds** are **big**. Some **seeds** are **small**.





### A World of Plants

I am Scott. And this is my garden. I grow many plants here.

There are many different kinds of plants.
Plants can be big or small.
Grass, vegetables, and trees are all plants.

Plants have different parts.


Most plants have roots, stems, and leaves.

Many plants have flowers, too.

The flowers make fruits.

The fruits hold seeds.

We can eat many plant parts.



▲ the parts of a sunflower

We eat roots.

Radishes, onions, and carrots are the roots of plants.

We eat stems.

Celery is the stem of a plant.

▲ Celery is a stem.

We eat leaves, such as lettuce and cabbage.

We eat flowers, such as broccoli and cauliflower.



▲ Radishes and carrots are roots.



▲ Broccoli and cauliflower are flowers.

We eat the fruits of many plants, too. Apples, pears, and strawberries are fruits we eat.

Sometimes we eat the seeds of plants, too. Corn, rice, and peanuts are all the seeds of plants.



Sometimes we eat the seeds of plants.

### **Check** Understanding

1 Which plant part does each picture show?



These are both



These are both



These are both

2 What do flowers make?

a. stems

b. fruits

c. leaves

3 Which plant roots do we eat?

a. corn

- b. broccoli
- c. carrots

4 We eat the \_\_\_\_\_ of corn and rice plants.

- a. stems
- b. seeds

c. leaves

• Answer the questions below.

- 1 What parts do most plants have?
  - ⇒ Most plants have \_\_\_\_\_\_, \_\_\_\_\_, and \_\_\_\_\_\_.
- 2 What are some flowers that people eat?
  - ⇒ People eat \_\_\_\_\_ and \_\_\_\_\_.

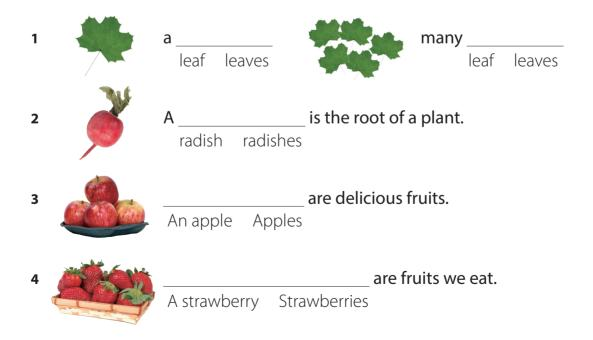
### **Wocabulary** and **Grammar** Builder

Look, Read, and Write.
Look at the pictures. Write the correct words.

holo	l live	vegetables	seeds
1	are kinds of plants.	2	Plants in many places.
3	The fruits of plantsseeds.	4	Sometimes we eat the of plants.

One or More?

Draw a circle around the right words and then write the words.





Chapter



Language
Mathematics
Visual Arts
Music

※ 본 책은 샘플북이라 전체 중 일부만을 다루고 있습니다.

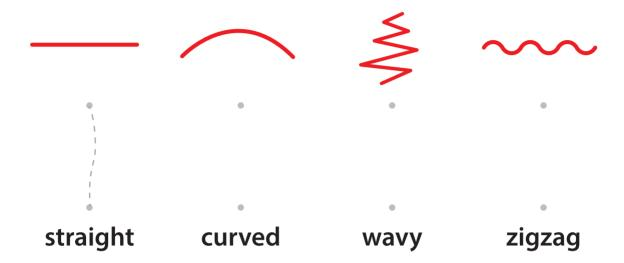




### **Lines and Shapes**

## **A** Lines







### What can you see?

I can see a straight line.



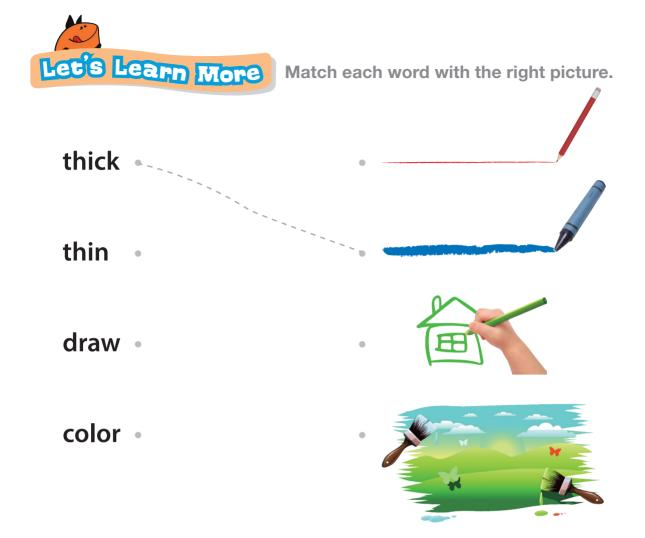
I can see a curved line.



I can see a wavy line.



I can see a zigzag line.





### Let's draw lines.

Color the straight line red.

Color the curved line blue.

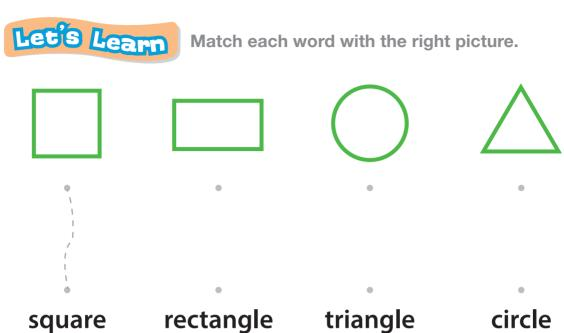
Color the wavy line yellow.

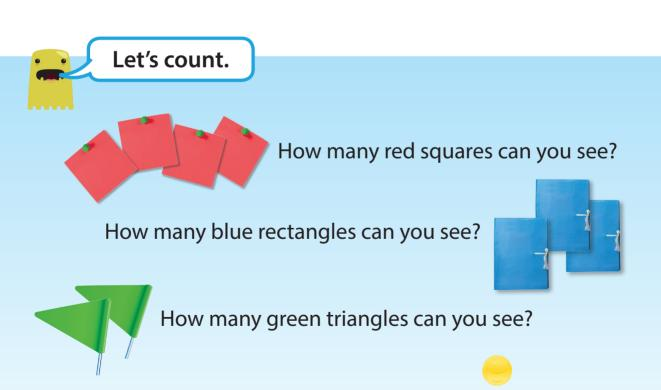
Color the zigzag line green.





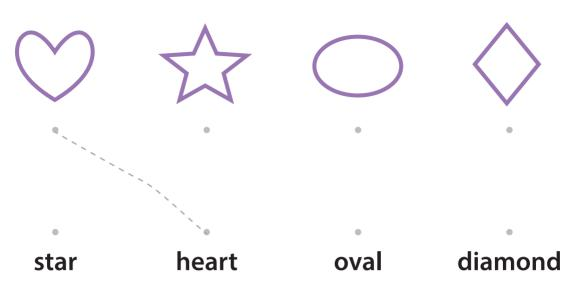
square





How many yellow circles can you see?








Color the squares red.

Color the triangles green.

Color the stars blue.

Color the circles yellow.

Color the diamonds orange.




#### What Can You See?

What can you see in the picture? I can see 4 straight lines.
They make a square.

What can you see in the picture? I can see 2 curved lines.
They make a circle.

We use lines when we make shapes.
We use shapes when we draw a picture.





## Check Understanding


Mhat does each picture show?



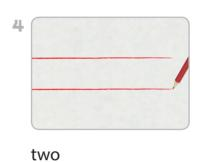
three red



five blue



two \_\_\_\_\_



stars hearts thick lines thin lines

- Circle the correct words.
  - 1 I can see a blue [ wavy / zigzag ] line.
  - 2 I can see a green [ wavy / zigzag ] line.
  - **3** I can see a yellow [ **diamond** / **triangle** ].
  - 4 I can see a red [ square / rectangle ].



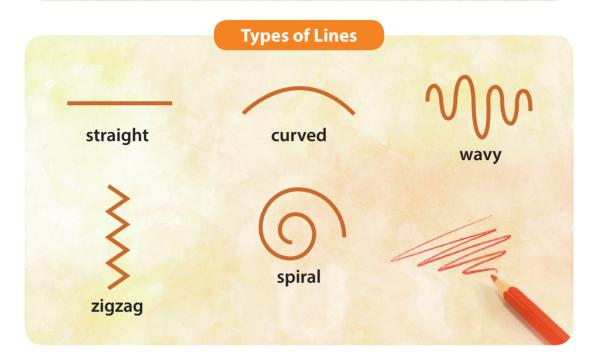


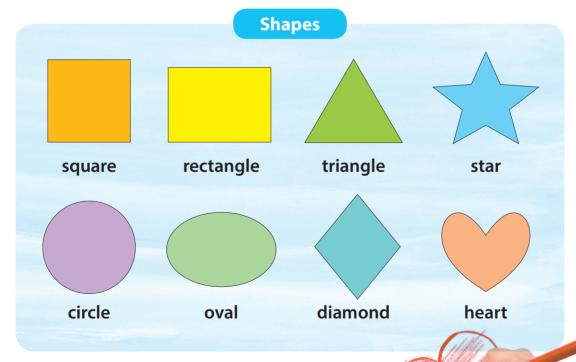


















draw **Draw** a line.

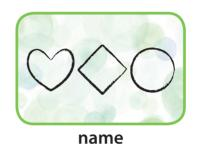


You can join two lines together.



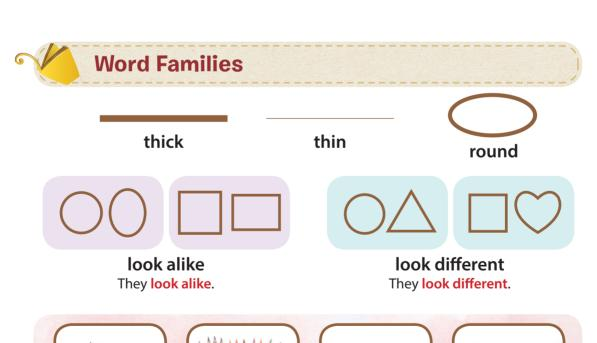
be made of Shapes are made of lines.

pencil



Can you name these shapes?

marker



crayon drawing materials

colored pencil



### **Lines and Shapes**

Mary is drawing a house.

Can you see the lines like these: — | MM?

We use lines when we draw pictures. Let's say you want to draw a banana.

You might start with a curved line like this.

There are many types of lines.

curved line straight line wavy line

zigzag line

spiral line

Lines can be thin or thick, too.

Use a sharp pencil, and you can make a thin line.

Use a crayon, and you can make a thick line.

When lines join together, they make shapes.









Can you name these shapes?

They are a circle, a triangle, a square, and a rectangle.

A circle is round. It is made of a curved line.

A triangle, a square, and a rectangle are made of straight lines.

A square and a rectangle look alike.

A circle and a triangle look different.

Here are four other shapes:

a diamond, a star, a heart, and an oval.











#### What kinds of lines can you see in the pictures?







curved line

curved line / zigzag line

### **Check** Understanding

What kinds of lines can you see in the pictures?

a.





2 What kind of line can a crayon make?

a. a thin line

b. a thick line

c. a small line

3 What is a circle made of?

a. a curved line

b. a straight line c. a spiral line

4 When lines join together, they make \_\_\_\_\_.

a. circles

b. shapes

c. hearts

- Answer the questions below.
- 1 What are some different types of lines?

⇒ There are \_\_\_\_\_\_, \_\_\_\_, \_\_\_\_, and

lines.

- 2 How do a circle and a rectangle look?
  - ⇒ A circle and a rectangle look \_\_\_\_.

<sup>※</sup> 본 샘플북에 나온 문제의 정답은 〈미국교과서 읽는 리딩 PreK1 준비편〉과 〈미국교과서 읽는 리딩 K1 입문편〉 책을 통해 확인하실 수 있습니다.

잉글리시버스에 오시면 키출판사 베스트셀러 영어 학습서를 원어민 선생님의 강의로도 만나실 수 있습니다!

# WWw. englishbus.kr

잉글리시버스는 부담 없는 비용으로 당신을 영어의 목적지까지 확실하게 안내해드립니다.